The Extru-Technician

3 key steps to safety

By Will Henry

nsuring that you are operating a safe facility and producing safe pet food products starts with your processes. You need to measure and manage your processes against one or more food safety methodologies.

Next, you need to consider the design and layout of your facility, your process flow in relation to the layout and the housekeeping activities that are part of the flow. Then, consider food safety certification as a final step in proving your facility and products are as safe as you claim.

continued on p. 4

Extru-Tech, Inc., an SQF-2000 Practicing Organization

CONTENTS

3 key steps to safety

Step 1, p. 4

Step 2, p. 5

Step 3, p. 7

Don't forget to have the next issue of

Extru-Technician

sent directly to your inbox. To subscribe, visit:

http://eforms.
kmpsgroup.com/
wattpub/forms/
extr subscribe.htm

Looking at multiple solutions

Food safety continues to lead the list of topics that readers are interested in learning about, so we are continuing our examination of this important area in this issue of *The Extru-Technician*.

There's no real question as to whether companies want to produce safer food; that's a given. What is less clear is what companies need to do to be certain they are producing safer food. If there were one or two actions that a company could take, then certainly they would take them and move on. However, there is no "magic bullet." Ensuring food safety requires a multipronged approach, and in a sense, multiple solutions.

In the last issue of *The Extru-Technician* we examined one approach by discussing the development and application of a proper HAACP hazard analysis critical control points plan. In this issue we discuss a solution that comes in from a different angle – we take a "big picture" look at what is happening in your facility.

We truly enjoy sitting down and putting *The Extru-Technician* together for you, and hopefully you will find this issue to be both helpful and informative. Your comments and feedback are always welcomed and appreciated. What's more, they always give us food for thought.

Sincerely,

R. Scott Krebs

R. Scott Krebs
Executive V.P., C.O.O.
Extru-Tech, Inc.

Copyright 2011, Extru-Tech, Inc. All rights reserved. Copyring or other usage of content from this publication is expressly forbidden without the permission of Extru-Tech, Inc., P.O. Box 8, 100 Airport Road, Sabetha, KS 66534, USA, Phone: 1.785.284.2153, Fax: +1.785.284.3143; extru-techinc@extru-techinc.com. www.extru-techinc.com.

EXTRU-TECHNICIAN

Extru-Tech, Inc. Corporate Office

PO Box 8 100 Airport Road Sabetha, KS 66534

+1.785.284.2153 Tel +1.785.284.3143 Fax

extru-techinc@extru-techinc.com

www.extru-techinc.com

Extru-Tech, Inc.

Administrative Staff

LaVon Wenger, President/CEO

Don Wenger, Executive Vice President

R. Scott Krebs, Executive VP/COO

Extru-Tech, Inc. Marketing & Editorial Staff

Norm Schmitt, Corporate Sales Manager norms@extru-techinc.com

+1.785.284.2153

Will Henry, Technical Sales Engineer willh@extru-techinc.com +1.785.284.2153

A WATT/Petfood Industry
Custom Publication

Extru-Tech, Inc. Equipment Sales Staff

Bill Huseby, Director of North America Sales billh@extru-techinc.com +1.913.522.9014

Bob Annan,
Director of European Sales
boba@extru-techinc.com
+1 785 284 2153

Osvaldo Munoz, Director of Latin America Sales osvaldom@extru-techinc.com +56.2.955.25.74 Santiago-Chile

Enzhi Michael Cheng, PhD, Director of Asia Sales michaelc@extru-techinc.com +1.785.285.0703

Doug Coverdale, Sales Engineer dougc@extru-techinc.com +1.785.284.2153

Extru-Tech, Inc.
Part Sales Staff
Darryl Becker
darrylb@extru-techinc.com
+1.785.284.2153

Mike Dunlap, miked@extru-techinc.com +1.785.284.2153

Extru-Tech Events

You can find Extru-Tech, Inc. experts and personnel at these upcoming events:

Petfood Forum 2011, April 11-13, 2011,

Renaissance Schaumburg Convention Center Hotel, Schaumburg, Illinois, booth number 209. This premier, exclusive event for the worldwide petfood industry, now in its



19th year, is offering even more learning and networking opportunities than years prior. Contact: Norm Schmitt, Corporate Sales Manager, Extru-Tech, Inc., norms@extru-techinc.com, Tel: +1.785.284.2153.

Petfood Workshop 2011: Safety First, April 13-14, 2011, Renaissance Schaumburg Convention Center Hotel,



2011, Renaissance Schaumburg Convention Center Hotel, Schaumburg, Illinois. Following on the heels of the Petfood Forum, this workshop will allow you to learn from the

experts how to prepare for the new US food safety legislation. Will Henry, Director of Technology R&D for Extru-Tech Inc. and SQF Practitioner will be a member of the panel for the Ask the Experts General Session. Contact: Will Henry, Director of Technology/SQF Practitioner, Extru-Tech, Inc., willh@extru-techinc.com. Tel: +1.785.284.2153.

Victam International 2011, May 3-5, 2011, Koeln Messe, Cologne, Germany, booth number F031. The international event where the animal feed, aquafeed and petfood industries meet, and where suppliers come together with the producers to showcase new technology and innovations. Contact: Norm Schmitt, Corporate Sales Manager, Extru-Tech, Inc., norms@extru-techinc.com, Tel: +1.785.284.2153.

On the cover:

Assuring safety in the petfood industry is critical at all levels: producers, manufacturers and consumers.

1. Measuring and managing processes against food safety methodologies

Before you can measure and manage your processes, you have to understand the science, especially for the lethality ("kill") step as a critical point to eliminate *Salmonella* or other pathogens. You can validate the kill step in several ways:

- **In-plant**—you can dose raw material with a strain of Salmonella and verify that your actual processing equipment and management system kill the pathogen;
- Surrogates—select a microbe similar to Salmonella that does not pose a food safety hazard but emulates the survival characteristics of such a pathogen. Dose and verify as you would in-plant;
- **Pilot plant**—validate the kill step off site in a testing lab or plant—for example, Extru-Tech Inc.'s corporate technical center;
- **Lab validation**—have an outside lab validate and verify your kill step using the same equipment and process;
- **Scientific literature**—refer to published data for related products and processes.

You must also be diligent in developing or modifying your process. This includes applying the correct technology; you want leading edge but not necessarily "bleeding edge." In other words, it should be proven technology—nothing new unless added, **proven** benefits outweigh the risks of going with something new.

Fortunately, you have many potential sources of information about safety and process improvement:

- Equipment vendors can be an excellent source, though be sure to interrogate them thoroughly;
- Organizations offering certifications and other safety programs may have valuable information. This includes the Safety Quality Food Institute (SQFI), British Retail Consortium (BRC), Global Food Safety Initiative, Pet Food Institute, International Organization for Standardization (ISO), Grocery Manufacturers Association, and Global GAP;
- Auditors, including from organizations such as AIB International;
- Consultants, though be wary. Often their advice may come with strings attached, such as a hidden agenda or an undisclosed alliance with an equipment manufacturer. Some consultants may be experienced only in specific niche products, not your entire line-up if you have products in several formats and categories. And most consultants cannot stand by processing guarantees or sanitary/food safety methodologies (GMPs, SOPs).

Finally, you need to consider how you apply instrumentation. In most cases, a simple, commonsense approach with the forethought of safe production will guide you appropriately. Just be wary of water activity levels and possible zones of incubation for bacteria.

2. Why facility layout, process flow and housekeeping are key to a food safety plan

he setup of your facility and processing line, as well as your sanitary procedures, can play a big part in ensuring safety. With the layout and process flow, one of the key considerations is vertical vs. horizontal.

Advantages and disadvantages for a vertical layout include:

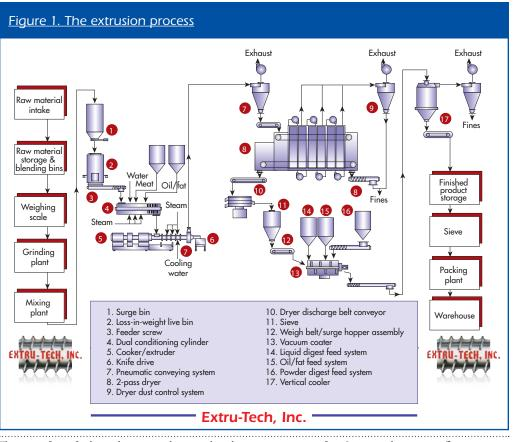
- It's easier to segregate pre-kill and post-kill zones (between floors);
- Airflows (in terms of crosscontamination) can be more easily managed, but it's more difficult to pressurize an entire floor;
- Personnel traffic flow is easier to manage, because you can keep personnel dedicated to individual floors.

With a horizontal layout:

- You can segregate pre-kill and post-kill zones with isolation walls;
- Airflows can be easily managed if through-roof access points can be used;
- It's easier to pressurize areas because of isolation walls;
- But personnel traffic is a bit more difficult to manage due to the isolation walls.

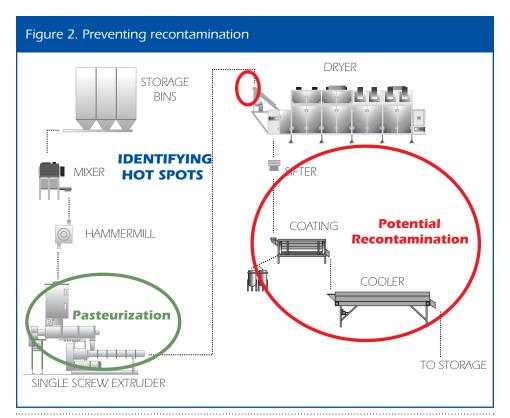
Another consideration is airflow management in and around your processing line. The individual components you need to take into account include:

- The preconditioner, both venting air from it and the downspout for
- rejected material;
- Conveyance of air during



The setup of your facility and processing line can play a big part in ensuring safety. One consideration is airflow management in and around your processing line.

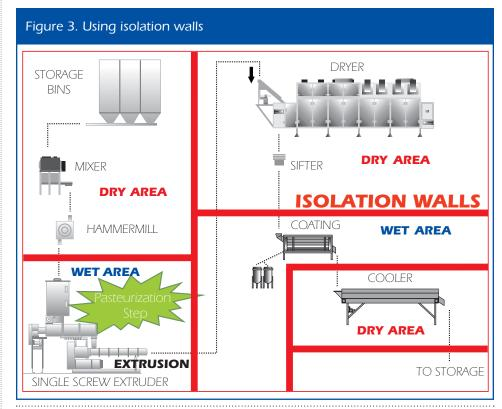
delivery of raw material to extruder, pickup from the downspout and from the extruder to the dryer, as well as pickup from the dryer to the next phase, whether it's the cooler, packaging or another step;



In setting up your layout and process flow and developing your housekeeping activities, pay particular attention to the transitions between kill zones, where recontamination is always a concern.

- The dryer in terms of fresh air and make-up air;
- The cooler, again considering fresh air and also possibly make-up air

from the dryer, though this may not be wise because of the risk of re-contamination.



With a vertical layout, you can segregate pre-kill and post-kill zones with isolation walls.

In setting up your layout and process flow and developing your housekeeping activities, don't forget to include breezeways and other access points. You must include management of all these points in your plan to ensure safety.

Pay particular attention to the transitions between kill zones, where recontamination is always a concern.

3. Consider food safety certification

s a final step, you may want to pursue formal certification to prove the safety of your program and products. Benefits of obtaining a food safety certification include:

- Verifying you are following GMPs, SOPs, prerequisite programs and/or a specific food safety methodology; products apart in the marketplace;
- Establishing your brand as a symbol of safety;
- Setting your company and

 Helping build and maintain confidence among consumers.

Food safety certifications include Safe Feed/Safe Food from the <u>American Feed Industry Association</u>, SQF, BRC and ISO 22000. However, do not take for granted this selection process, as not all certifications are created equally. For example, the <u>GFSI</u> (Global Food Safety Initiative) is taking great strides across the globe in high-

lighting the importance of food safety, both in food and petfood. Further, GFSI guidelines are quickly becoming the recognized certification most major retailers are turning to as the current and future requirement they will ask their suppliers to meet. For many valid reasons, GFSI only recognizes specific food safety programs, related certifications and audits as a means to meet their guidelines. Therefore, if GFSI certification is part of your strategy for future growth in the petfood market, it is recommended to first confirm with them which food safety program certifications/mechanisms they recognize for final GFSI certification.

In summary, if a GFSI classification is required for future growth of your market share, then your food safety mechanisms have been narrowed.

Will Henry is director of technology R&D for Extru-Tech Inc. and recently completed SQF 2000 training and the certification exams for SQF consultancy, making him a registered practitioner. For more information, contact him at willh@extru-techinc.com.

Clarification Clarification

The authors of *The Extru-Technician* want to extend our appreciation for the growing readership and the continued input as to the topics you would like us to focus on.

From time to time we find it necessary to further expound on comments made in these issues, and we want to take this opportunity to clarify the intent of the July 2010 and October 2010 publications of *The Extru-Technician*. These issues are two in a series that includes steps that can be taken to implement a food safety plan specifically related to petfood manufacturing. For example, the October 2010 publication focused on HACCP (hazard analysis and critical control points) programs, which are part of the foundation for a complete food safety program. As it is anticipated that the new FDA regulations will mandate HACCP in all food processing sectors, including petfood manufacturing

plants, we felt it important to focus on this program. The intent of our statement, "Currently, the safety of petfood is not regulated" was in regard to regulation through guidelines such as defined within a HACCP based program.

Under the current federal Food, Drug and Cosmetic Act, petfoods must be safe to eat, produced under sanitary conditions, contain no harmful substances and be truthfully labeled. Within FDA, the Center for Veterinary Medicine (CVM) is responsible for regulation of animal drugs, medicated feeds, food additives, feed ingredients and finished feed including petfoods (Code of Federal Regulations, Title 21, Food and Drugs, Part 500). Furthermore, CVM enforces a requirement that petfoods must contain appropriate levels of nutrients. In addition to these

federal regulations, state governments impose additional requirements to ensure petfood safety.

In the October 2010 article, we also stated that "assuring safety in the petfood industry is critical at all levels" and that petfood safety in the US and other developed markets is far ahead of other parts of the world. The manufacturers of petfood and organizations that support the industry should be recognized for the ongoing efforts to exceed federal and state food safety requirements through their efforts to strengthen existing food safety programs/certifications prior to and most assuredly well beyond the scope of the Food Safety Modernization Act. Commitment to safety on the part of petfood makers and their suppliers is one more way our industries honor the trust of our customers.

Would you like to have

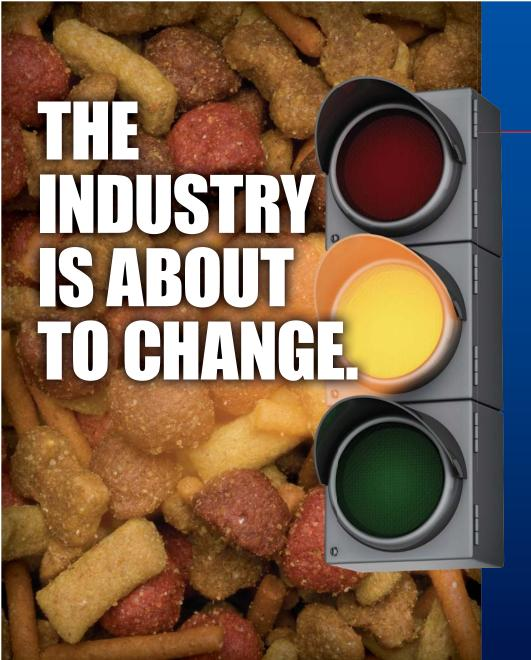
The Extru-Technician

delivered directly to your inbox?

<u>Click here</u> to reach our online subscription page.

If you know someone who would benefit from a subscription to **The Extru-Technician**, feel free to pass this link along to them!





ARE YOU FOCUSED ON PETFOOD SAFETY?

Petfood safety has become the industry's key topic affecting producers, manufacturers and consumers. Moving forward, every company involved will have to be actively engaged in a food safety program that fulfills universal food safety schemes to ensure consumer safety.

At Extru-Tech, we maintain trained and certified consultants on-staff as well as within our network of partners to assist clients with process focused behavioral-based food safety management systems. Our team will assist in analyzing, monitoring, controlling, testing and validating every step in the petfood production process to create a food safety culture.

There is no better time than now to become skilled on food safety certification. It's just one more way the market's best manufacturers partner with Extru-Tech to optimize petfood safety.

Contact one of our professional consultants today at 785-284-2153.



Corporate Office

P.O. Box 8 • 100 Airport Road Sabetha, KS 66534, USA Phone: 785-284-2153 • Fax: 785-284-3143

extru-techinc@extru-techinc.com • www.extru-techinc.com